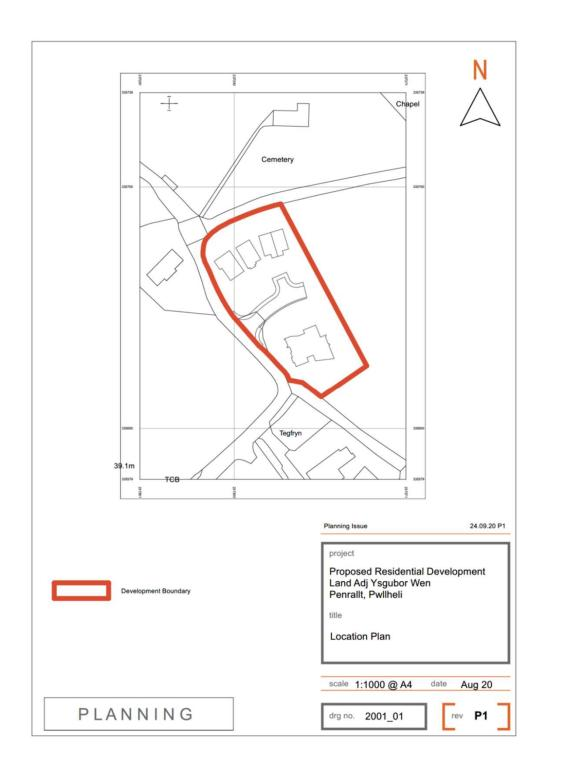
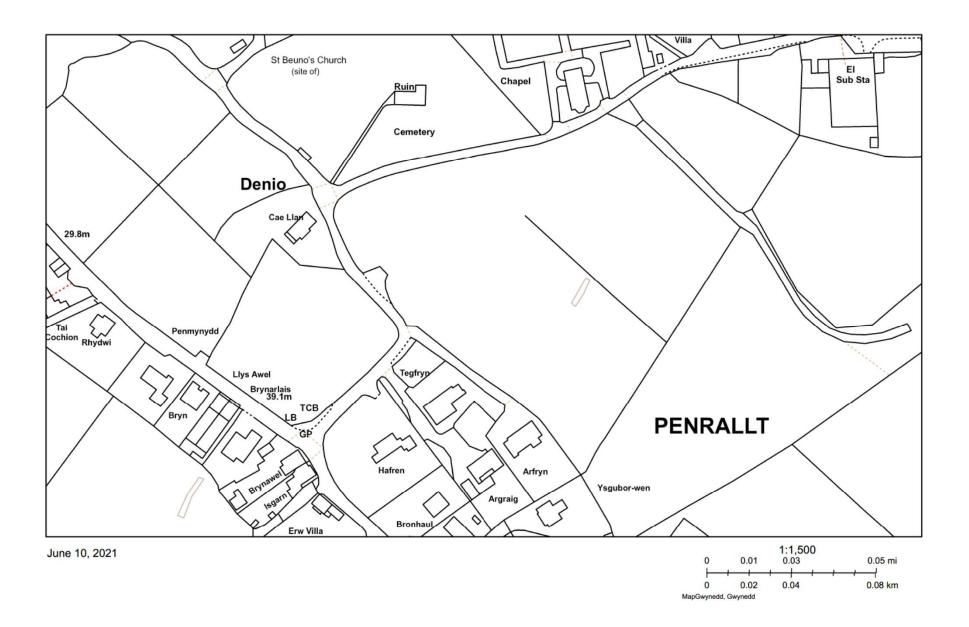
# C20/0870/45/LL

Codi pump tŷ ynghyd a mynedfa, parcio a thirlunio

Erection of five dwellings with associated access, parking and landscaping

Tir / Land At Ysgubor Wen, Pwllheli, LL53 5UB

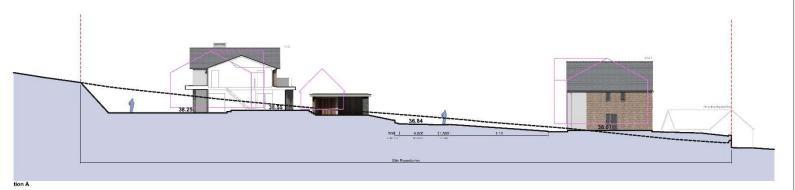








Site Section 01



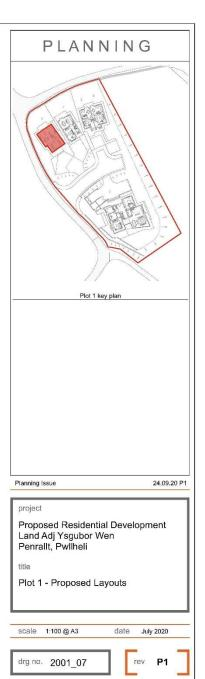
Site Section 02

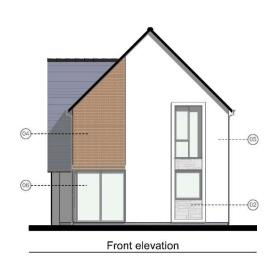






First Floor















#### Legend:

- 01. Natural slate roof
- 02. Tier or similar stone facing system
- 03. Iroko or similar timber cladding, vertical format
- 04. Facing brick
- 05. Weber or similar render system
- 06. High performance double glazed window & doors
- 07. Black fascia & soffits
- 08. Zinc or similar PPC alloy rainwater goods
- 09. Projecting brick detail

Planning Issue

24.09.20 P1

project

Proposed Residential Development Land Adj Ysgubor Wen Penrallt, Pwliheli

Plot 1 - Proposed Elevations

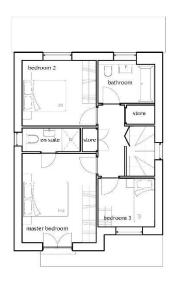
scale 1:100 @ A3

date July 2020

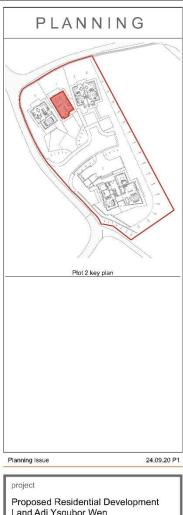








First Floor



Proposed Residential Development Land Adj Ysgubor Wen Penrallt, Pwllheli

Plot 2 - Proposed Layouts

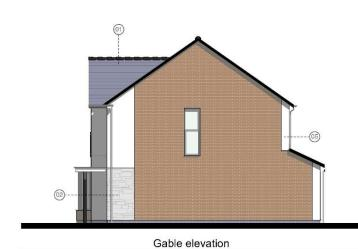
scale 1:100 @ A3 date July 2020











# PLANNING



Isometric view\_front



#### Legend:

- 01. Natural slate roof
- 02. Tier or similar stone facing system
- 03. Iroko or similar timber cladding, vertical format
- 04. Facing brick
- 05. Weber or similar render system
- 06. High performance double glazed window & doors
- 07. Black fascia & soffits
- 08. Zinc or similar PPC alloy rainwater goods
- 09. Projecting brick detail

Planning Issue

24.09.20 P1

project

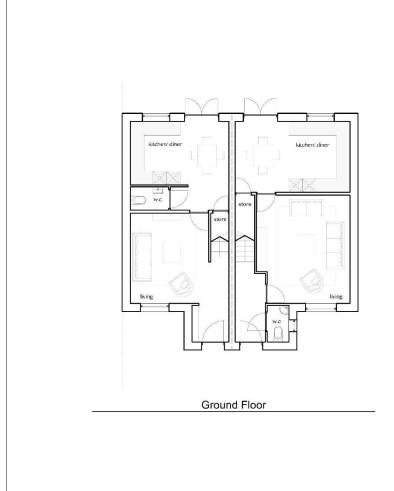
Proposed Residential Development Land Adj Ysgubor Wen Penrallt, Pwllheli

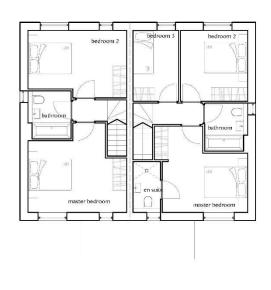
Plot 2 - Proposed Elevations

scale 1:100 @ A3

date July 2020







First Floor

Plot 3 & 4 key plan Planning Issue 24.09.20 P1 project Proposed Residential Development Land Adj Ysgubor Wen Penrallt, Pwllheli Plots 3 & 4 - Proposed Layouts scale 1:100 @ A3 date July 2020

rev P1

drg no. 2001\_11

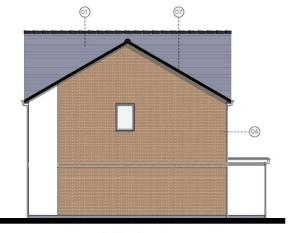
PLANNING





Side elevation





Gable elevation

# PLANNING



Isometric view\_front



Isometric view\_rear

#### Legend:

- 01. Natural slate roof
- 02. Tier or similar stone facing system
- 03. Iroko or similar timber cladding, vertical format
- 04. Facing brick
- 05. Weber or similar render system
- 06. High performance double glazed window & doors
- 07. Black fascia & soffits
- 08. Zinc or similar PPC alloy rainwater goods
- 09. Projecting brick detail

Planning Issue

24.09.20 P1

#### project

Proposed Residential Development Land Adj Ysgubor Wen Penrallt, Pwllheli

Plots 3 & 4 - Proposed Elevations

scale 1:100 @ A3

date July 2020











# PLANNING



Isometric view\_front

#### Legend:

- 01. Natural slate roof
- 02. PPC standing seam roof
- 03. Green roof system
- 04. Tier or similar stone facing system
- 05. Iroko or similar timber cladding, vertical format
- 06. Weber or similar render system
- 07. High performance Aluminium window & doors
- 08. Frameless glazed guarding
- 09. Slim profile roof lights
- 10. PPC alloy fascias, with Iroko soffits
- 11. Zinc or similar PPC alloy rainwater goods

Planning Issue

24.09.20 P1

project

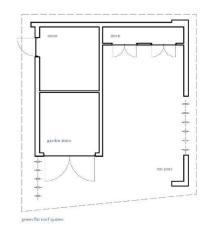
Proposed Residential Development Land Adj Ysgubor Wen Penrallt, Pwliheli

Plot 5 - Proposed Elevations Sheet 1

scale 1:100 @ A3

date July 2020

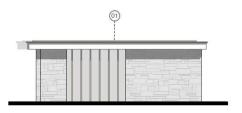






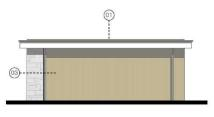
#### Car Port Layout





Front Elevation







Rear Elevation (facing road)

Side Elevation

# PLANNING

#### Legend:

- 01. Green roof system
- 02. Tier or similar stone facing system
- 03. Iroko or similar timber cladding/ posts
- 04. Weber or similar render system
- 05. Aluminium door

Planning Issue

24.09.20 P1

project

Proposed Residential Development Land Adj Ysgubor Wen Penrallt, Pwliheli

Plot 5 - Car Port

scale 1:100 @ A3

date July 2020























